





Туре	1800 HP Twin Screw Tug
Class	Inland
Sterling #	12-021
Length	73'
Beam	25'
Depth	9'
Gross Tonage	119
Net Tonnage	81
Year Built	1967
Other	Air Draft: 40', 35' with mast down. Vessel powered by (2) Caterpillar D-398 diesel engines with Caterpillar 3192 reduction gear with 5.31.1 ratio. 24,000 gallon fuel capacity.

























STBD Gen hrs: 26407

**STBD Main Engine hrs: 14927** 



PORT Gen hrs: 24457

**PORT Main Engine hrs: 15042** 

